
#### Biology and Management of Troublesome Invasive Species in the Northeast

Toni DiTommaso, PhD

Professor and Head, School of Integrative Plant Science Soil and Crop Sciences

Cornell University



#### Northeastern IDN/ Center

February 27, 2024



United StatesNational InstituteDepartment ofof Food andAgricultureAgriculture

#### Webinar Details







Live Transcription

A recording of this webinar will be available within a week at http://www.neipmc.org/go/ipmtoolbox



#### We Welcome Your Questions

Please submit a question <u>at any time</u> using the Q&A feature to your right at any time If you'd like to ask a question anonymously, please indicate that at the beginning of your query.

> Northeastern IPM Center

#### Webinar Presenter

Dr. Toni DiTommaso Professor and Head Soil and Crop Sciences Section School of Integrative Plant Science Cornell University, Ithaca, NY 14853

ad97@cornell.edu





# Some Questions for You

Northeastern IPM Center



Biology and Management of Troublesome Invasive Species in the Northeast

Dr. Antonio DiTommaso, Cornell University

#### What qualifies as an invasive species?

## Non-native

## Problematic

## Species we'll cover today

#### ANNUALS

• Japanese stiltgrass (Microstegium vimineum)

#### **HERBACEOUS PERENNIALS**

- Japanese knotweed and hybrids (Fallopia/Reynoutria spp.)
- Purple loosestrife (Lythrum salicaria)
- Swallowworts (Vincetoxicum rossicum/V. nigrum)
- Common periwinkle (Vinca minor)
- Lesser celandine (Ranunculus ficaria)
- Bindweeds (Convolvulus arvensis/Calystegia sepium)
- Goutweed/Bishop's weed (Aegopodium podagraria)
- Common reed (Phragmites australis)

#### SHRUBS

- Bush honeysuckles (Lonicera spp.)
- Buckthorn (*Rhamnus cathartica/R. frangula*)
- Multiflora rose (Rosa multiflora)









### Japanese stiltgrass

- Annual: reproduces by seeds, dies with hard frost
- Wider leaves than other grasses
- Hairy collar region
- Off-center, silvery midvein
- Shallow, fibrous roots



Aggressive invader of many habitats, especially shaded, wet places like forest understories

Other habitats: wetlands, ditch banks, utility rights of way, mulched landscape bends, lowmaintenance turf Japanese stiltgrass: non-chemical management



Shallow root system can be pulled out, so hand weeding works on small infestations



A string trimmer that cuts plants at ground level will prevent regrowth



Mowing the area frequently, or once in late summer, can reduce seed production



Flame weeding is possible in moist sites with little fire hazard



Re-seed bare areas to prevent stiltgrass from taking over

#### Japanese stiltgrass: examples of chemical options

- Japanese stiltgrass is a grass, so Group 1 herbicides work
- Herbicides that work against crabgrass tend to work against Japanese stiltgrass
- PRE herbicides must be applied before germination
- POST herbicides can be applied until flowering. Two applications may be needed.

Application timing	Herbicide	Product rate*
PRE: Late winter/early spring (2–3 weeks before germination)	ProClipse** (prodiamine) or Pendulum AquaCap** (pendimethalin)	16 to 32 ounces/acre or 64 to 128 ounces/acre
Late PRE: until May	Preemergence herbicide plus Oust XP (sulfometuron)	Preemergence herbicide plus 0.25 to 0.5 ounce/acre
PRE and POST	Oust XP (sulfometuron)	1 to 4 ounces/acre
POST: May to August	Aquaneat (glyphosate) or Finale** (glufosinate) or Assure II** (quizalofop)	8 to 96 ounces/acre or 64 ounces/acre or 4 ounces/acre

\*1 oz/acre = 73 mL/ha

\*\*Non-crop site label (e.g., roadsides, fencerows), not forested sites









#### Japanese knotweed

- Perennial broadleaf
- Woody/ shrubby appearance
- Oval to heart-shaped leaves
- Jointed stems
- Branched white inflorescences
- Long rhizomes



Forms dense monocultures in sunny habitats with wet soils such as riverbanks

Other habitats: roadsides, acidic mine spoils, forest edges, near bridges or road structures

#### Japanese knotweed: non-chemical management



Can be cut back, but must be cut back multiple times a season over several years due to regrowth



Can be smothered by cutting it back in early June then leaving a plastic tarp over the spot for 3-5 years

#### Japanese knotweed: examples of chemical options

- Cutting stands back 8 weeks before application is recommended
- Late season application is most effective

Application timing	Herbicide	Product rate*
POST: May to August	Aquaneat** or Glyphomate 41** (glyphosate)	96 ounces/acre or 137.6 ounces/acre
	Habitat** (imazapyr)	48 ounces/acre
	Garlon 3A** (triclopyr)	64 ounces/acre

\*1 oz/acre = 73 mL/ha
\*\* Labeled for use near aquatic areas

SOURCES: PSU EXTENSION, UKY EXTENSION









## Purple loosestrife

- Perennial broadleaf
- Whorled, opposite leaves
- Spiked pink to purple inflorescences
- Reproduces mainly by seed



## Forms dense colonies in wetlands

Also grows in ditches and disturbed wet areas

#### Purple loosestrife: non-chemical management



Small infestations can be removed by hand weeding



Remove and destroy flower heads before seeds mature



Larger plants can be dug up with a shovel or digging fork



Rinse off clothing and equipment used in infested areas



Avoid composting this plant

#### Purple loosestrife: examples of chemical options

Application timing	Herbicide	Product rate*
POST: June to September	Aquaneat** (glyphosate)	96 ounces/acre
	Garlon 3A** or Vastlan** (triclopyr)	80 to 256 ounces/acre or 64 to 192 ounces/acre
	Habitat** (imazapyr)	19 to 38 ounces/acre
	Escort (metsulfuron)	19 to 38 ounces/acre

\*1 oz/acre = 73 mL/ha

**\*\*** Labeled for use near aquatic areas









#### Swallowworts

- Two species: pale and black swallowwort
- Herbaceous vines
- Small pink (pale swallowwort) or purple (black swallowwort) flowers with 5 petals
- Long, slender seed pods



Forms dense mats in sunny areas that crowd out native species

Prefers sun but is tolerant of shade; often found in disturbed areas like pastures or roadsides

#### Swallowwort: non-chemical management



## Small patches can be hand weeded



Pods may be removed by hand to prevent the spread of seeds



Mowing should be done before seeds fully mature, ideally when pods are in early development

#### Swallowwort: examples of chemical options

 Herbicide should be applied in late summer after plants are mowed in early July

Application timing	Herbicide	Product rate*
POST: June to September	Roundup ProMax or Ranger Pro (glyphosate)	1.8 lb ae/acre or 1.2 lb ae/acre
	Garlon 4 Ultra (triclopyr)	51 ounces/acre
*1 oz/acre = 73 ml /ba		

\*1 oz/acre = 73 mL/ha










## Common periwinkle

- Evergreen ground cover
- Dark green, waxy leaves with light midvein
- Creeping or spreading habit
- Purple to white flowers



Escapes cultivation and becomes established in shady areas like the forest floor

Also found in many shaded, disturbed areas like abandoned homesites, cemeteries, and ditches Common periwinkle: non-chemical management



#### Can be cut or mowed




Rake the vines after mowing to prevent them from spreading Common periwinkle: examples of chemical options

• Apply to new growth, or after cutting

Application timing	Herbicide	Product rate*
POST	Roundup or Accord XRT II (glyphosate)	80 to 160 ounces/acre
	Stalker (imazapyr)	43.2 to 86.5 ounces/acre
	Garlon 4 Ultra (triclopyr)	21.5 to 43.2 ounces/acre

\*1 oz/acre = 73 mL/ha









#### Lesser celandine

- Spring ephemeral herb
- Kidney-shaped leaves
- Leaves grow in a basal rosette
- Underground tubers
- Waxy yellow flowers



## Typically found near bodies of water

Also found in many locations with moist soil such as floodplains and lowlands; can also grow in lawns and gardens


#### Lesser celandine: management options



Can be dug up and destroyed, but all of the tubers must be removed

Application timing	Herbicide	Product rate*
POST (late March through April)	Rodeo** (glyphosate)	72 to 120 ounces/acre
	Aquasweep** (2,4-D and triclopyr)	44 to 88 ounces/acre

\*1 oz/acre = 73 mL/ha
\*\* Labeled for use near aquatic areas



### Bindweeds

- Hedge and field bindweed
- Twining perennial herbs
- White to pink trumpet shaped flowers
- Hedge bindweed leaves more pointed than field bindweed leaves
- Has rhizomes

155412



## Problematic in cropland and turfgrass

Also found in disturbed areas and landscaped gardens

#### Bindweeds: non-chemical management



Frequent tillage during fallow periods disrupts rhizomes



Cover crops help to suppress bindweed emergence



Inter-row cultivation should be started early in the season, and equipment should be cleaned thoroughly afterwards



Hand weeding works for home gardeners, but must be done frequently

Bindweeds: examples of chemical options

Application timing	Herbicide	Product rate*
PRE	Arsenal (imazapyr)	16 ounces/acre
POST	2,4-D or Clarity (dicamba) or Roundup ProMax (glyphosate) or Escort (metsulfuron) or Garlon 3A (triclopyr) or Vista XRT (fluroypyr) or Tordon 22k (picloram)	64 to 96 ounces/acre or 1 to 4 lbs/acre or 96 to 128 ounces/acre or 1 to 2 ounces/acre or 96 to 128 ounces/acre or 22 ounces/acre or 1 to 2 ounces/acre

#### \*1 oz/acre = 73 mL/ha









#### Goutweed/ Bishop's weed

- Perennial herb
- Leaves grouped in three
- Most leaves basal
- Flat-topped clusters of white flowers
- Long, white, rhizomes



Grows in partially shaded areas disturbed by human activities

Other habitats: forests, old gardens, flowerbeds, abandoned fields, and pastures

#### Goutweed: non-chemical management



Cover affected areas with a tarp for at least one season



Frequent mowing may help curb its spread



Reseed the area with native plants




Hand weeding is possible for small infestation, but rhizomes must be removed

#### Goutweed: examples of chemical options

Application timing	Herbicide	Product rate*
POST	Roundup PRO (glyphosate)	8 to 64 ounces/acre
	Garlon 4 Ultra (triclopyr)	32 to 128 ounces/acre

\*1 oz/acre = 73 mL/ha







# Common reed

- Perennial grass
- Between 6 and 12+ ft tall
- Fluffy gray or purple flower heads
- Spreads by rhizomes



# Invades freshwater wetlands and salt marshes

Other habitats: roadsides, river edges, and the shores of lakes and ponds

### Common reed: non-chemical management



Cutting below the lowest leaf can control small stands



Heavy plastic tarps can help prevent regrowth after cutting a stand back




Burning can be effective if performed before flooding or after herbicide application

# Questions?

Dr. Antonio DiTommaso

ad97@cornell.edu, (607) 254-4702











# Bush honeysuckle

- Medium to large shrub
- Simple, opposite, oval leaves
- White to pink flowers with four petals
- Small orange to red berries



Not shade tolerant; frequently invades forest edges and disturbed woodland

Other habitats: lakeshores, roadsides, abandoned fields, pastures

### Bush honeysuckle: non-chemical management



Can be hand pulled when they are still small (diameter of ½ in or less)



Larger plants can be cut at the base, but they will likely grow back unless this is followed up with herbicide application



Whole plants may be pulled out with a skid steer or tractor



Prescribed burns can help to kill seedlings and should be performed in early spring or fall

### Bush honeysuckle: examples of chemical options

Treatment	Herbicide	Product rate*
Foliar Treatment** (From full leaf expansion to onset of fall color)	Ranger Pro or Accord XRT II (glyphosate) plus Garlon 3A or Vastlan (triclopyr)	128 ounces/acre or 96 ounces/acre plus 64 ounces/acre or 48 ounces/acre with water
Cut Stump or Basal Bark Treatment (Year Round)	Pathfinder II or Garlon 4 Ultra (triclopyr ester)	Ready-to-use or 20%, 1:4 in basal oil

\*1 oz/acre = 73 mL/ha

\*\* Can also be applied to freshly cut stems in a 1:1 mix with water



# Buckthorn

 "Thorns" come from the ends of branches breaking off

#### Common buckthorn:

- Opposite, toothed leaves
- Yellow inner bark
- Monoecious

#### Glossy buckthorn:

- Alternate, glossy leaves
- White lenticels
- Dioecious

562222



Able to invade forest interiors due to its ability to tolerate deep shade

Common buckthorn is found in drier sites while glossy buckthorn invades wetlands

### Buckthorn: non-chemical management



Can be pulled up with a root-wrenching tool or hoe, and small plants can be hand weeded



Mowing is an option, although it should be followed by herbicide application



Controlled burning every two to three years can help manage populations



Grazing by goats helps to control buckthorn

### Buckthorn: examples of chemical options

Treatment	Herbicide	Product rate*
Foliar Treatment** (June to onset of fall color)	Accord XRT II (glyphosate) plus Garlon 3A or Vastlan (triclopyr)	96 ounces/acre plus 64 ounces/acre or 48 ounces/acre with water
Cut Stump or Basal Bark Treatment (Year Round)	Pathfinder II or Garlon 4 Ultra (triclopyr ester)	Ready-to-use or 20%, 1:4 in basal oil

\*1 oz/acre = 73 mL/ha \*\* Can also be applied to freshly cut stems or as a hack-and-squirt treatment in a 1:1 mix with water

SOURCES: PSU EXTENSION










# Multiflora rose

- Large shrub that forms thickets
- Fringed stipules on leaf stalks
- Red thorns on stem
- Clusters of white to pink flowers
- Spreads by seed and by canes



Invades forest edges, hedgerows, and abandoned fields

Other habitats: roadsides, mature forests

### Multiflora rose: non-chemical management



Eradication is difficult for this species, so focus on stopping spread to new areas



Brush mowing multiple times a year for 2 to 4 years will slow the spread and potentially kill smaller infestations



Digging up the root crown prevents regrowth



Grazing by goats will help remove existing stands, but multiflora rose will persist in the seedbank

### Multiflora rose: examples of chemical options

Treatment	Herbicide	Product rate*
Foliar Treatment** (Mid-May to onset of fall color)	Accord XRT II (glyphosate) plus Garlon 3A or Vastlan (triclopyr)	96 ounces/acre plus 64 ounces/acre or 48 ounces/acre with water
Cut Stump or Basal Bark Treatment (Year Round)	Pathfinder II or Garlon 4 Ultra (triclopyr ester)	Ready-to-use or 20%, 1:4 in basal oil

\*1 oz/acre = 73 mL/ha

\*\* Can also be applied to freshly cut stems in a 1:1 mix with water


## General takeaways

Be persistent! For most invasive species, repeated control will be needed Systemic herbicides are required for chemical control of perennials Timing matters. Lateseason operations can reduce seed production

# Questions?

Dr. Antonio DiTommaso

ad97@cornell.edu, (607) 254-4702



# Some Questions for You

Northeastern IPM Center



# Upcoming Webinars

## Monday, March 11<sup>th -</sup> **The use of IPM in beekeeping to control parasitic varroa mites** with Robyn Underwood

Monday, March 25<sup>th</sup> - Kosher, Halal and Insects: How do they relate? with Joe Regenstein

https://www.northeastipm.org/ipm-in-action/the-ipm-toolbox/



StatesNational Institutenent ofof Food andureAgriculture



#### Find a Colleague

To post a profile about yourself and your work: <u>http://neipmc.org/go/APra</u>

"Find a Colleague" site http://neipmc.org/go/colleagues



United States National Institute Department of Food and Agriculture Agriculture



#### Recording of IPM Toolbox Webinar Series







Past recordings and today's Webinar will be available to view **on demand** in a few business days. http://www.neipmc.org/go/ipmtoolbox

You can watch as often as you like.



United StatesNational InstituteDepartment ofof Food andAgricultureAgriculture



#### Land Acknowledgment

The Northeastern IPM Center is based at Cornell University in Ithaca, New York.

Cornell University is located on the traditional homelands of the Gayogohó:nọ' (the Cayuga Nation). The Gayogohó:nọ' are members of the Haudenosaunee Confederacy, an alliance of six sovereign Nations with a historic and contemporary presence on this land. The Confederacy precedes the establishment of Cornell University, New York state, and the United States of America. We acknowledge the painful history of Gayogohó:nọ' dispossession, and honor the ongoing connection of Gayogohó:nọ' people, past and present, to these lands and waters.

This land acknowledgment has been reviewed and approved by the traditional Gayogohó:no' leadership.

> Northeastern IPM Center



United States National Institute Department of Food and Agriculture Agriculture

# Funding Acknowledgment

Northeastern IDN Center This presentation was funded by the Northeastern IPM Center through Grant #2022-70006-38004, Accession Number: 1017389 from the USDA National Institute of Food and Agriculture, Crop Protection and Pest Management, Regional Coordination Program.



United States National Institute Department of Food and Agriculture Agriculture